Effect of paddy straw mulch, irrigation regimes and nitrogen levels on the performance of spring transplanted bell pepper in semi-arid environment of South-Western Punjab

Anureet Kaur¹, Karamjit Singh Sekhon¹, Sudhir Thaman¹, Ajaib Singh Sidhu¹, Naveen Garg^{1*} and Neena Chawla²

Received: February 2020 / Accepted: July 2020

Abstract

A 4-years study was conducted to investigate the effect of three irrigation levels (I₁=IW/CPE=0.6, I₂=0.9, I₂=1.2) and three nitrogen levels (N_1 =100 kg/ha, N_2 =125 kg/ha, N_3 =150 kg/ha) on growth, yield, quality and water use efficiency (WUE) of spring transplanted bell pepper with paddy straw mulching (PSM) (a) 6 t/ha (M₁) vis-à-vis without mulching (M₀). Significantly higher fruit yield was recorded with higher number of irrigations (I_2) as compared to I₁ and I₂ levels. The fruit yield under M₀I₂ was statistically at par with that under M₁I₂ implying saving of 5-7 irrigations by using PSM. Low nitrogen fertilization with PSM (N₁M₁) yielded at par with higher nitrogen fertilization without mulching (N_2M_0) revealing that 50 kg N/ha may be saved by using PSM. The dry matter, ascorbic acid and chlorophyll (a, b and total chlorophyll) in fruits harvested from M, plots were higher than those from M₀ plots whereas, the capsaicin content in fruit was 14.6% lower in M, plots than those from bare soil. The dry matter, vitamin C and chlorophyll (a, b and total) in fruits were the lowest in I, and the highest values were recorded in I, whereas the capsaicin content exhibited the contrary trend. A significant increase in fruit dry matter, ascorbic acid and chlorophyll (a, b and total); and a decrease in capsaicin content was observed with increase in nitrogen dose from 100 kg/ha to 150 kg/ha. Water use (WU) was slightly higher under M₀ as compared to M₁ plots, whereas, the WUE and profile water use (PWU) were higher in M₁ than in M_o plots. The WU and PWU exhibited an increasing trend with increasing frequency of irrigation whereas the WUE showed a decreasing trend. The WU and WUE values were the highest at N₂ and the lowest at N₁ level. The organic carbon, available nitrogen, phosphorus and potassium content of surface soil (0-15 cm) increased with PSM than those in bare soil.

²Department of Vegetable Science, Punjab Agricultural

Key words: Mulching, Irrigation, Bell pepper, Capsaicin, Water use efficiency

Introduction

Bell pepper (Capsicum annuum L.) is a remunerative crop cultivated under assured irrigation conditions in South-Western Punjab. It is a very good source of vitamin C, β carotene, rutin (a bioflavonoid), minerals and capsaicin. Capsaicinoids are alkaloid compounds that produce the pungency associated with peppers. Besides, in the chloroplasts of higher plants, two kinds of chlorophyll are found, chlorophyll a (blue-green) and chlorophyll b (yellow-green), which differ in the substituent of a pyrrole ring II. In addition to its photosynthetic role, it is used as a natural pigment in food and cosmetics (Reid 2011). In plains of North-Western India, bell pepper in open fields can be transplanted in autumn (November) or spring (February) seasons. Although the autumn transplanted crop generally yields higher than the spring transplanted crop, it requires protection from frost by plastic low tunnel which is labour and capital intensive. The spring transplanted crop gives the advantage that it does not require protection from frost and offers the scope of taking an additional short duration crop during November to January months. The most important factor that affects the growth and yield in peppers is the amount of irrigation water applied throughout the crop growth and development period (Yildirim et al. 2012). However, high evaporation losses in March and April demand frequent irrigation for proper growth and development of plants. Brackish nature of underground water, irregular supply of good quality canal water and poor water holding capacity of the soil in South-Western Punjab further aggravates the problem. Therefore, it becomes imperative to standardize the irrigation scheduling of spring transplanted crop and to look out for agronomic practices like mulching which conserve soil moisture and reduce evaporation losses.

In Punjab, paddy is cultivated over 3 million hectares

¹Punjab Agricultural University, Regional Research Station, Bathinda-151 001, Punjab

University, Ludhiana-141 004, Punjab

^{*}Corresponding author, Email: naveen@pau.edu

area. Nearly 20 million tons of paddy residues are burnt every year, deteriorating the environment and causing intense air smog. The paddy straw thus has to be used properly. Application of paddy straw as mulch in vegetable crops is propitious as it helps in regulating soil temperature, soil moisture, microbial count and weed population eventually improving the soil health and productivity (Kosterna 2014). Furthermore, nutrient supply, chiefly nitrogen, is the significant factor for crop growth and yield. Crop response to nitrogen varies with rate and timing of nitrogen application in relation to plant development. Nitrogen plays an important role as a constituent of protein, nucleic acid and chlorophyll. Adequate nitrogen affects the yield, quality, fruit size, shelf-life, colour and taste of vegetables (Hegde 1987). Therefore, the present study was conducted for 4-years to investigate the response of spring transplanted bell pepper hybrid 'Indra' to three irrigation levels and three nitrogen doses with paddy straw mulching vis-à-vis without mulching in a semi-arid environment of South-Western Punjab.

Material and Methods

The present study was carried out in a loamy sand soil at Punjab Agricultural University, Regional Research Station, Bathinda for four seasons i.e. during *rabi* 2010-11 to 2013-14. The experimental field is located at 30° 9' 36" North latitude, 74° 55' 28" East longitude with an altitude of 211 m. The soil was non-saline and alkaline having electrical conductivity = 0.143 dS m⁻¹, pH = 8.4, low organic carbon (0.25%), low available nitrogen (103.8 kg ha⁻¹), medium available phosphorus (13.1 kg ha⁻¹) and high available potassium (364 kg ha⁻¹). The experimental site is characterized by semi-arid climate with an average annual rainfall of less than 450 mm. The mean agro-meteorological observations of all the four years are illustrated in Fig. 1.

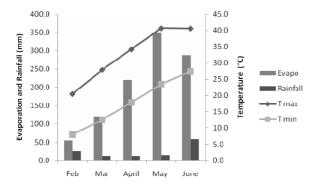


Figure 1: Rainfall, potential evaporation and mean temperature (mean of 4 seasons) during crop growth period at Bathinda

Eighteen treatments comprising two levels of mulching (main-plot treatment) i.e. paddy straw mulch (PSM) @ 6 t/ha (M_1) and without mulch (bare soil) (M_0) , three irrigation levels (sub plot treatment) i.e. I, (IW/CPE=0.6), I_2 (IW/CPE=0.9) and I_3 (IW/CPE=1.2) and three nitrogen doses (sub sub plot treatment) i.e. N₁ (100 kg/ ha), N₂(125 kg/ha) and N₃ (150 kg/ha) were replicated thrice in a split-split plot design. The seedlings of bell pepper hybrid 'Indira' were transplanted in second fortnight of February. The transplanting was done in paired rows at intra-row spacing of 30 cm on beds which were 90 cm wide and raised 15 cm above ground level. Net plot size was $2.8 \text{ m} \times 4.0 \text{ m}$. The paddy straw mulch was uniformly spread on soil surface after transplanting. Furrow irrigation was applied throughout the crop season. For computation of water use efficiency (WUE), water use (WU) was calculated for different treatment combinations. The total water use expresses the sum of irrigation water applied, profile water used (PWU) and precipitation obtained during entire crop season. Soil moisture content was determined gravimetrically from the 0-180 cm soil depth. For working out WUE, fruit yield per hectare was divided by the water use and expressed as kg/ha-cm.

Five plants were selected at random from each plot to collect data on plant height, number of branches and marketable fruit yield. The fruits from second harvest were oven dried to a constant weight at 60±2°C for 48 hrs to estimate dry matter (%). Capsaicin in fruits (%) was estimated and calculated as per standard curve prepared by using pure capsaicin (Bajaj and Kaur 1979). Ascorbic acid in green fruits was estimated with indophenol dye method (Sadasivam and Manickam 1992). Chlorophyll a, chlorophyll b and total chlorophyll were estimated (Witham et al. 1971) and expressed in mg per g fresh weight. After harvesting of the crop, soil samples (0-15 cm depth) were collected, air-dried, grounded, sieved (2 mm) and were analyzed for pH (1:2 soil water ratio), electrical conductivity (EC) (1:2 soil water ratio), organic carbon (OC) (%), available nitrogen (kg ha⁻¹), available phosphorus (kg ha⁻¹) and available potassium (kg ha⁻¹). The 4-years data were pooled and analyzed following standard statistical methods using CPCS1 computer software programme developed by Punjab Agricultural University, Ludhiana.

Results and Discussion

Growth and yield parameters: Significant increase in plant height and number of branches was observed under PSM than in bare soil (Table 1). Gandhi and Bains (2006) have reported higher number of branches in tomatoes with straw mulch. The I_3 irrigation regime, where 21-

Treatment	Plant height (cm)	Branches/plant	Profile water use (cm)	Water use (cm)	Fruit yield (t/ha)	Water use efficiency (kg/ha-cm)
Mulching						
No mulch (M_0)	38.2	18.4	12.6	79.4	8.63	113.0
Paddy straw mulch @ 6t/ha (M1)	43.6	22.8	13.4	77.5	9.96	136.1
CD (P=0.05)	2.3	0.68	-	-	0.47	-
Irrigation regime						
$I_1 = (IW/CPE = 0.6)$	38.6	19.2	12.5	77.9	8.04	131.5
$I_2 = (IW/CPE = 0.9)$	41.3	20.9	13.1	78.5	9.41	127.2
$I_3 = (IW/CPE=1.2)$	42.8	21.7	13.5	78.9	10.43	115.0
CD (P=0.05)	2.6	1.8	-	-	0.37	-
Nitrogen levels						
$N_1 = 100 \text{ kg N/ha}$	38.2	18.4	13.9	62.4	8.71	117.1
$N_2 = 125 \text{ kg N/ha}$	41.9	20.1	13.0	76.9	9.37	125.2
N ₃ = 150 kg N/ha	42.6	23.3	12.2	96.0	9.80	131.3
CD (P=0.05)	2.1	2.2	-	-	0.26	-

Table 1: Growth attributes, fruit yield and irrigation water use components of bell pepper as influenced by nitrogen and irrigation levels under varying mulch conditions (pooled data of four seasons)

22 irrigations were applied, recorded the maximum plant height and number of branches, which were at par with I_2 (15-17 irrigations) and significantly higher than in I_1 irrigation regime (11-12 irrigations). Padron et al. (2015) have obtained the maximum height with 60% of the ETc (91.56 cm), when compared to 80% (74.75 cm) and 100% (72.44 cm) of the ETc. The N₂ (125 kg/ha) and N₃ (150 kg/ha) levels have recorded at par plant height which was higher than in N₁ (100 kg/ha). Similarly, the number of branches per plant was significantly higher in N₃ than N₂ and N₁ treatments. Islam et al. (2018) have also observed significant improvement in plant height and number of branches with increasing nitrogen dose as it activates the vegetative growth.

The fruit yield with PSM increased by 15.4% than that under bare soil which may be due to reduction in evaporation, consequently lowering the soil temperature and maintaining the moisture around root zone of plant, thereby increasing nutrient availability to plants. Mulch mitigates negative effect of water stress on plant growth and fruit yield in the field particularly in semi-arid situations (Sekhon et al. 2008). Significant increase in fruit yield was observed under I, as compared with I, and I, irrigation regimes which might be attributed to the fact that from mid-April onwards, the air temperature starts increasing drastically and the crop needs higher amount of water for fruit growth and development. Thus plants receiving lesser irrigations were under water stress while those receiving more number of irrigations were not under water stress. Sezen et al. (2011) have also reported that for higher yields, adequate water supply and uniform soil moisture is required during entire growing period. The higher irrigation had more number of fruits possibly because the plants were able to sustain development of more flowers up to the fruit maturity stage.

Application of nitrogen significantly improved the capsicum yield up to N_3 level (150 kg N/ha) over N_2 (125 kg N/ha) and N_1 (100 kg N/ha). Nitrogen-fertilized plants are able to partition a greater proportion of their

 Table 2: Year wise fruit yield (t/ha) of bell pepper as influenced by nitrogen and irrigation levels under varying mulch conditions

Irrigation level	el Fruit yield (t/ha)											
	2010-11			2011-12			2012-13			2013-14		
	N ₁	N_2	N ₃	N_1	N_2	N_3	N_1	N ₂	N_3	N_1	N_2	N_3
					Without M	lulch (Bare	Soil)					
IW/CPE=0.6	5.83	6.05	6.19	7.66	8.01	8.53	7.32	8.09	8.50	7.39	7.80	8.08
IW/CPE=0.9	6.58	6.86	7.10	9.36	10.27	10.79	8.82	9.62	9.89	7.72	8.49	8.87
IW/CPE=1.2	6.71	7.03	7.27	11.10	12.05	14.44	10.05	10.97	11.10	8.17	8.85	8.99
Mean	6.37	6.65	6.85	9.37	10.11	11.25	8.73	9.56	9.83	7.76	8.38	8.65
					With Pade	dy Straw M	ulch					
IW/CPE=0.6	6.50	6.90	7.11	8.88	10.53	11.84	7.92	8.95	9.34	7.90	8.60	8.98
IW/CPE=0.9	7.61	7.88	8.06	12.29	12.60	12.83	10.26	11.12	11.37	8.61	9.43	9.50
IW/CPE=1.2	7.75	7.99	8.21	13.45	14.44	15.42	12.20	12.80	13.21	8.99	9.56	9.69
Mean	7.29	7.59	7.79	11.54	12.52	13.36	10.13	10.96	11.31	8.50	9.20	9.39
CD (P=0.05)												
A (Mulch)		0.68			0.53			0.90			0.43	
B (Irrigation)		0.24			1.00			0.68			0.49	
C (N levels)		0.18			0.76			0.70			0.26	

dry matter into fruits, resulting in a higher harvest index and fruit yield (Hegde 1987). The data of different years (Table 2) elucidate that the lowest fruit yield was recorded in $M_0I_1N_1$, while maximum yield was found in $M_1I_3N_3$. The values obtained during all the years under $M_0I_3N_3$ were statistically at par with $M_1I_2N_3$ which imply that under PSM, there may be saving of 5-7 irrigations as I_2 needed lesser irrigations than I_3 . Similarly, comparable fruit yield was found under $M_0I_3N_3$ and $M_1I_3N_1$ signifying that a reduced amount of nitrogen (100 kg/ha) may give same yield under PSM than that with higher nitrogen level (150 kg/ha) without mulching.

Water use efficiency (WUE) indices: The water use (WU) was slightly higher under M₀ as compared to M₁ whereas profile water use (PWU) and WUE were higher under M_1 than with M_0 (Table 1). The organic mulch layer spread over the soil surface might have decreased the net radiation and soil temperature as a result the evaporation might have reduced the consumptive use of water. The WU and PWU exhibited an increasing order with increasing level of irrigation water applied whereas WUE registered a decreasing trend and the highest WUE was observed in I₁ (IW/CPE=0.6) level of irrigation and the lowest in I₃. Padron et al. (2015) have also observed decline in WUE with an increase in irrigation levels and the cumulative WUE from the mulched plots (6.0 g m⁻² mm⁻¹) was significantly higher than that under bare soil (5.3 g $m^{-2} mm^{-1}$). Aladenola and Madramooto (2014) have recorded the highest WUE in bell pepper at 120% and 100% of evapo-transpiration replacement. The effect of nitrogen application on WU, PWU and WUE is not comparable. The highest PWU was under N, and the lowest values were recorded in N₃ (150 kg N/ha) whereas WU and WUE values were the highest in N_3 and the lowest under N_1 .

Quality parameters: The capsaicin, ascorbic acid, dry matter and chlorophyll content are vital indexes of fruit quality as these determine the nutritional value and flavour of bell pepper. The dry matter, vitamin C, chlorophyll a, chlorophyll b and total chlorophyll in fruits exhibited a respective increase of 6.34%, 8.87%, 11.5%, 36.6% and 21.5% in M₁ than M₀, while capsaicin content was 14.6% lower in PSM plots than in bare soil plots (Table 3). The dry matter, ascorbic acid and chlorophyll (a, b and total) values were the lowest in I, whereas the highest values were recorded in I₃ followed by I₂ treatment. On the contrary, the capsaicin content in I, and I₂ irrigation regimes was at par and significantly lower than in I₁. Sekhon et al. (2008) and Kumar et al. (2016) have also observed a decrease in ascorbic acid content with lower irrigation frequency and an increase with the increase in irrigation level. Irrigation at a soil matric potential of -45 to -65 kPa resulted in significantly higher dry matter production as compared to very high or low frequency of irrigation at -25 or -85 kPa (Hegde 1988). The chlorophyll content has been observed to decrease with deficit irrigation in lemon balm and rosemary (Munne-Bosch and Alegre 1999). Chlorophyll loss is a negative consequence of water stress, however, it has been considered as an adaptive feature in plants grown under water deficit conditions (Munne-Bosch and Alegre 2000).

There was significant enhancement in dry matter, vitamin C and chlorophyll (a, b and total) with increase in nitrogen dose from 100 kg/ha to 150 kg N/ha. On the contrary, the capsaicin content at N₁ and N₂ levels was at par and significantly higher than at N₂ level. According to Xiang et al. (2018), water stress and nitrogen stress are responsible for sub-optimal plant growth leading to low dry matter production. Increase in fruit chlorophyll content with increased nitrogen level may be ascribed to the fact that nitrogen is a main constituent of chloroplast which imparts green colour. The association of dry matter with capsaicin content (Fig. 2) shows that with increase in dry matter content, the capsaicin content in bell pepper fruits decreases. Similarly, enhancement in fruit capsaicin content is associated with a decrease in total fruit chlorophyll content (Fig. 3).

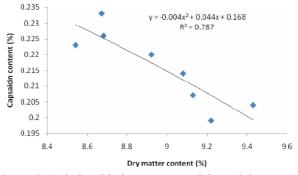


Figure 2: Relationship between capsaicin and dry matter content of bell pepper fruits

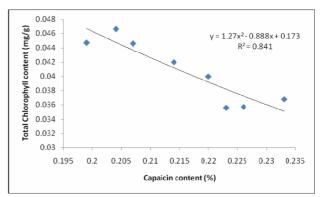


Figure 3: Relationship between capsaicin and total chlorophyll content of bell pepper fruits

Treatment	Dry matter (%)	Vitamin C (mg/100g)	Capsaicin (%)	Chlorophyll a (mg/g)	Chlorophyll b (mg/g)	Total chlorophyll (mg/g)
Mulching						
No mulch (M ₀)	8.67	169.8	0.233	0.026	0.0112	0.0368
Paddy straw mulch @ 6t/ha (M1)	9.22	181.6	0.199	0.029	0.0153	0.0447
CD (P=0.05)	0.45	4.4	0.020	0.003	0.0030	0.0061
Irrigation regime						
$I_1 = (IW/CPE = 0.6)$	8.68	169.5	0.226	0.024	0.0114	0.0357
$I_2 = (IW/CPE = 0.9)$	9.08	174.5	0.214	0.028	0.0137	0.0420
$I_3 = (IW/CPE=1.2)$	9.13	183.2	0.207	0.030	0.0148	0.0446
CD (P=0.05)	0.24	5.1	0.008	0.001	0.0008	0.0013
Nitrogen levels						
$N_1 = 100 \text{ kg N/ha}$	8.54	164.1	0.223	0.025	0.0109	0.0356
$N_2 = 125 \text{ kg N/ha}$	8.92	176.8	0.220	0.027	0.0132	0.0400
$N_3 = 150 \text{ kg N/ha}$	9.43	186.2	0.204	0.031	0.0159	0.0466
CD (P=0.05)	0.20	4.1	0.010	0.001	0.0009	0.0149

Table 3: Quality parameters of bell pepper as influenced by nitrogen and irrigation levels under varying mulch conditions

 Table 4: Soil properties (0-15 cm depth) as influenced by nitrogen and irrigation levels under varying mulch conditions after the final harvest of bell pepper

Treatment	pH	EC	OC	Available N	Available P	Available K
		(dS/m)	(%)	(kg/ha)	(kg/ha)	(kg/ha)
Mulching						
No mulch (M ₀)	8.41	0.145	0.265	103.6	13.08	362.4
Paddy straw mulch @ 6t/ha (M1)	8.38	0.140	0.356	114.8	13.52	369.1
CD (P=0.05)	NS	0.001	0.017	1.2	0.43	1.4
Irrigation regime						
$I_1 = (IW/CPE = 0.6)$	8.37	0.142	0.285	105.0	13.18	361.4
$I_2 = (IW/CPE = 0.9)$	8.38	0.143	0.307	109.9	13.35	366.5
$I_3 = (IW/CPE=1.2)$	8.39	0.144	0.329	112.8	13.37	369.3
CD (P=0.05)	NS	NS	0.021	1.3	NS	NS
Nitrogen levels						
$N_1 = 100 \text{ kg N/ha}$	8.38	0.141	0.294	106.9	13.24	359.4
$N_2 = 125 \text{ kg N/ha}$	8.39	0.142	0.308	109.7	13.27	365.6
$N_3 = 150 \text{ kg N/ha}$	8.39	0.143	0.329	111.2	13.40	372.2
CD (P=0.05)	NS	NS	0.015	2.4	NS	7.1

Soil properties: Mulching, irrigation regimes and N levels exerted non-significant effect on the pH of the surface soil (0-15 cm) (Table 4). The EC of soil decreased under M₁ than with M₀ because addition of PSM creates more binding sites for adsorption of cations and anions present in soil solution. On the contrary, the EC values were not significantly influenced by irrigation regimes and nitrogen levels. The OC content of soil increased from 0.265% under M_0 to 0.365% under M_1 . This may be due to the addition of organic matter for four consecutive years by PSM. Under I, irrigation regime, 7.16% and 15.3% increase in OC was noticed over I₂ and I₁, respectively. The higher level of nitrogen (N₃) showed 6.82% and 11.90% increase in soil OC over N₂ and N₁ levels, respectively. The available N, P and K in soil increased with PSM application than under M₀. The various irrigation schedules non-significantly affected the available P and K content of soil, but available N content of soil increased under I_1 than under I_1 and I_2 levels.

The growth reduction at deficit irrigation may have resulted from less absorption of nutrients from soil and high irrigation level could compensate for it (Silber et al. 2003). The available N content increased under N_3 (150 kg N/ha) than N_1 (100 kg N/ ha) but was at par with N_2 (125 kg N/ha). Increasing the level of nitrogen will evidently increase the soil nitrogen content. The available K content also showed same trend. Qawasmi et al. (1999) have also reported the role of nitrogen in stimulating the plants uptake of potassium and phosphorous through its synergistic effect.

Acknowledgements

The authors are grateful to ICAR-Indian Institute of Water Management, Bhubaneshwar for providing financial assistance for conducting this study.

सारांश

तीन सिंचाई स्तरों (आई₁ = 0.6, आई₂ = 0.9, आई₂ = 1.2) एवं तीन नत्रजन स्तरों (एन₁ = 100 किग्रा. / हे., एन₂ = 125 किग्रा. / हे., एन₃ = 150 किग्रा. / हे.) के प्रभाव की जाँच के लिये विकास, उपज, गूणवत्ता और जल उपयोग दक्षता पर धान की पुआल, मल्चिंग (एन.) के साथ शिमला मिर्च पर चार साल का अध्ययन किया गया। उल्लेखनीय रूप से अधिकतम फल उपज आई, एवं आई, स्तरों की तुना में अधिक संख्या में सिंचाई (आई्र) में दर्ज की गयी। फल उपज में एम,आई, सांख्यिकीय रूप से एम,आइ, के बराबर रहा, जिसमें धान पुआल मल्चिंग का उपयोग करके 50 किग्रा. नत्रजन प्रति हेक्टेयर बचाया जा सकता है। धान की पुआल मल्चिंग क्षेत्रों में कटाई उपरान्त फलों में शुष्क पदार्थ एस्कार्बिक अम्ल एवं क्लोरोफिल (ए. बी. एवं कुल क्लोरोफिल) बिना मल्चिंग क्षेत्रों की तुलना में अधिक थे, जबकि फलों में कैप्साइसिन मात्रा एम, क्षेत्रों की तुलना में अधिक थे, जबकि फलों में कैप्साइसिन मात्र एम, क्षेत्रों में पड़ती मृदा की तुलना में 14.6 प्रतिशत कम थी। फलों में शुष्क पदार्थ, विटामिन–सी एवं क्लोरोफिल (ए, बी और कुल क्लोरोफिल) आई, में सबसे कम और आई, में अधिकतम मात्रा में दर्ज किया गए थे, जबकि, कैप्साइसिन मात्रां में इसके विपरीत प्रवृत्ति का प्रदर्शन किया। नत्रजन की मात्रा 100 किग्रा. / हे. से बढाकर 150 किग्रा. / हे. करने से फूलों में शुष्क पदार्थ, विटामिन-सी एवं क्लोरोफिल (ए, बी और कुल क्लोरोफिल) में वृद्धि और कैप्साइसिन मात्रा में कमी पायी गयी। एम, क्षेत्रों में जल उपयोग थोड़ा अधिक था जबकि, एम, क्षेत्रों की तुलना में एम, क्षेत्रों में जल उपयोग दक्षता और प्रोफाइल जल का उपयोग अधिक था। जल उपयोग और प्रोफाइल जल उपयोग में सिंचाई की बढती आवत्ति के साथ बढ़ती प्रवृत्ति का प्रदर्शन किया जबकि जल उपयोग दक्षता ने घटती प्रवृत्ति को दिखाया। जल उपयोग और जल उपयोग दक्षता एन, में सबसे कम पाया गया। सामान्यतः 1.0–1.5 सेमी. की सतह में जैविक कार्बन उपलब्ध नत्रजन, फास्फोरस और पोटैशियम की मात्रा धान की पुआल मल्चिंग के साथ पड़ती मुदा की तूलना में बढ जाती है।

References

- Aladenola O and Madramootoo C (2014) Response of greenhouse-grown bell pepper (*Capsicum annuum* L) to variable irrigation. *Canadian J Plant Sci* 94(2):303-310.
- Bajaj KL and Kaur G (1979) Colorimetric determination of capsaicin in capsicum fruits with the Folin-Ciocalteu reagent. Microchimica Acta 71(1-2):81-86.
- Gandhi N and Bains GS (2006) Effect of mulching and date of transplanting on yield contributing characters of tomato. J Res Punjab agric Univ 43(1):6-9.
- Hegde DM (1987) Growth analysis of bell pepper (*Capsicum annuum* L.) in relation to soil moisture and nitrogen fertilization. Scientific Hort 33(3-4):179-187.
- Hegde DM (1988) Effect of irrigation regimes on growth, yield and water use of sweet pepper (*Capsicum annuum* L.). Indian J Hort 45(3-4):288–294.
- Islam MR, Sultana T, Haque MA, Hossain MI, Sabrin N and Islam R (2018) Growth and yield of chilli influenced by nitrogen and phosphorus. IOSR J Agri Veterinary Sci 11(5):54-68.

- Kosterna E (2014) The effect of soil mulching with straw on the yield and selected components of nutritive value in broccoli and tomatoes. Folia Hort 26(1):31-42.
- Kumar R, Kumari P and Kumar S (2016) Effect of irrigation levels and frequencies on yield, quality and water use efficiency of capsicum grown under protected conditions. Int J Bioresource Stress Management 7(6):1290-1296.
- Munne-Bosch S and Alegre L (1999) Role of dew on the recovery of water-stressed *Melissa officinalis* L. plants. J Plant Physiology 154(5-6):759-766.
- Munne-Bosch S and Alegre L (2000) Changes in carotenoids, tocopherols and diterpenes during drought and recovery, and the biological significance of chlorophyll loss in *Rosmarinus officinalis* plants. Planta 210:925-931.
- Padrón RAR, Guedes JVC, Swarowsky A, Nogueira CU, Cerquera RR and Díaz-Pérez JC (2015) Supplemental irrigation levels in bell pepper under shade mesh and in open-field: crop coefficient, yield, fruit quality and water productivity. *African J Agric Res* 10(44): 4117-4125.
- Qawasmi W, Mohammad MJ, Najim H and Qubursi R (1999) Response of bell pepper grown inside plastic houses to nitrogen fertigation. Communications Soil Sci Plant Analysis 30 (17-18):2499-2509.
- Reid MS (2011) Maturation and maturity indices. In: Kader AA (ed) Postharvest technology of horticultural crops, 3rd edition. University of California, Agriculture and Natural Resources, Publication 3529, pp 55-62.
- Sadasivam S and Manickam A (1992) Biochemical methods for agricultural sciences. Wiley Eastern Ltd., New Delhi.
- Sekhon NK, Singh CB, Sidhu AS, Thind SS, Hira GS and Khurana DS (2008) Effect of straw mulching, irrigation and fertilizer nitrogen levels on soil hydrothermal regime, water use and yield of hybrid chilli. Archives Agron Soil Sci 54(2):163-174.
- Sezen SM, Yazar A, Tekin S, Eker S and Kapur B (2011) Yield and quality response of drip-irrigated pepper under Mediterranean climatic conditions to various water regimes. African J Biotech 10(8):1329-1339.
- Silber A, Xu G and Wallach R (2003) High irrigation frequency: the effect on plant growth and on uptake of water and nutrients. Acta Hort 627:89-96.
- Witham FH, Blaydes DF and Devlin RM (1971) Experiments in plant physiology. Van Nostrand, New York, pp 245.
- Xiang Y, Zou H, Zhang F, Wu Y, Yan S, Zhang X, Tian J, Qiang S, Wang H and Zhou H (2018) Optimization of controlled water and nitrogen fertigation on greenhouse culture of *Capsicum annuum*. The Scientific World J doi: 10.1155/2018/9207181.
- Yildirim M, Demirel K and Bahar E (2012) Effect of restricted water supply and stress development on growth of bell pepper (*Capsicum annuum* L.) under drought conditions. J Agronomy Crop Sci 3(1):1-9.